APPENDIX A

CURRENT TOLL SCHEDULES

Department-owned Facilities	Page A-2
Department-operated Facilities	Page A-4

PLAZA CONFIGURATIONS - DEPARTMENT-OWNED FACILITIES

Alligator Alley	Page A-6
Pinellas Bayway System	Page A-7
Sunshine Skyway Bridge	Page A-8
95 Express	Page A-9
595 Express	Page A-10

PLAZA CONFIGURATIONS - DEPARTMENT-OPERATED FACILITIES

Garcon Point Bridge	. Page A-1	.1
Mid-Bay Bridge/Spence Parkway	. Page A-1	.2

SunPass®									
					Toll Pe	er Axle			
Facility	Location	Ramps To/From	2-Axle	3-Axle	4-Axle	5-Axle	6-Axle	Add'l Axles	
	Junction with CR 951	-		Alligator Alley Western Terminus					
	West Plaza	-	\$2.90	\$5.80	\$8.70	\$11.60	\$14.50	\$2.90	
Alligator	SR 29	E-W			No toll at t	nis location			
Alley	CR 833 (Reservation) E-W No toll at this location								
	East Plaza	-	\$2.90	\$5.80	\$8.70	\$11.60	\$14.50	\$2.90	
	Junction with US 27	-		A	lligator Alley E	astern Termin	us		
	Junction with SR 699	-	Pinellas Bayway Western Terminus						
Pinellas	West Plaza	-	\$0.53	\$1.06	\$1.59	\$2.12	\$2.65	\$0.53	
Bayway	South Plaza	-	\$0.26	\$0.52	\$0.78	\$1.04	\$1.30	\$0.26	
System	East Plaza	-	\$0.53	\$1.06	\$1.59	\$2.12	\$2.65	\$2.53	
	Junction with US 19	-	Pinellas Bayway Eastern Terminus						
Sunshine	North Plaza	-	\$1.06	\$2.12	\$3.18	\$4.24	\$5.30	\$1.06	
Skyway Bridge	South Plaza	-	\$1.06	\$2.12	\$3.18	\$4.24	\$5.30	\$1.06	
95	NW 54th Street	-	\$0.50	N/A	N/A	N/A	N/A	N/A	
Express ⁽¹⁾	NW 144th Street	-	\$0.50	N/A	N/A	N/A	N/A	N/A	
595	Flamingo Rd Expressway EB	-	\$0.50	\$0.75	\$1.00	\$1.25	\$1.50	\$0.25	
Express ⁽²⁾	Flamingo Rd Expressway WB	-	\$0.50	\$0.75	\$1.00	\$1.25	\$1.50	\$0.25	

Current Toll Schedules Department-owned Toll Facilities SunPass®

Note: The toll rates above reflect the most current rates as of the July 1, 2015 (FY 2016) toll rate indexing. The toll rates for SunPass[®] customers may be lower depending on the discount program or annual pass program of the respective facility.

(1) Actual toll rate varies based on traffic density. 95 Express lanes are designed for 2-axle vehicles only.

(2) Minimum toll rate shown above. Actual toll rate varies based on traffic density.

Current Toll Schedules Department-owned Toll Facilities Cash

			Toll Per Axle							
Facility	Location	Ramps To/From	2-Axle	3-Axle	4-Axle	5-Axle	6-Axle	Add'l Axles		
	Junction with CR 951	-		Alligator Alley Western Terminus						
	West Plaza	-	\$3.00	\$6.00	\$9.00	\$12.00	\$15.00	\$3.00		
Alligator	SR 29	E-W			No toll at th	nis location	0			
Alley CR 833 (Reservation) E-W					No toll at tl	nis location				
	East Plaza	-	\$3.00	\$6.00	\$9.00	\$12.00	\$15.00	\$3.00		
	Junction with US 27	n with US 27 - Alligator Alley Eas				astern Termin	astern Terminus			
	Junction with SR 699	-		Pir	ellas Bayway V	Vestern Termiı	nus			
Pinellas	West Plaza	-	\$0.75	\$1.50	\$2.25	\$3.00	\$3.75	\$0.75		
Bayway	South Plaza	-	\$0.50	\$1.00	\$1.50	\$2.00	\$2.50	\$0.50		
System	East Plaza	-	\$0.75	\$1.50	\$2.25	\$3.00	\$3.75	\$0.75		
	Junction with US 19	-	Pinellas Bayway Eastern Terminus							
Sunshine	North Plaza	-	\$1.25	\$2.50	\$3.75	\$5.00	\$6.25	\$1.25		
Skyway Bridge	South Plaza	-	\$1.25	\$2.50	\$3.75	\$5.00	\$6.25	\$1.25		
95	NW 54th Street	-	N/A	N/A	N/A	N/A	N/A	N/A		
Express ⁽¹⁾	NW 144th Street	-	N/A	N/A	N/A	N/A	N/A	N/A		
595	Flamingo Rd Expressway EB	-	N/A	N/A	N/A	N/A	N/A	N/A		
Express ⁽²⁾	Flamingo Rd Expressway WB	-	N/A	N/A	N/A	N/A	N/A	N/A		

Note: The toll rates above reflect the most current rates as of the June 24, 2012 toll rate indexing.

95 Express is a SunPass[®]-only facility.
 595 Express is a SunPass[®]-only facility.

Current Toll Schedules Department-operated Toll Facilities SunPass[®]

			Toll Per Axle					
Facility	Location	Ramps To/From	2-Axle	3-Axle	4-Axle	5-Axle	6-Axle	Add'l Axles
Garcon	Junction with CR 191	-		Ga	rcon Point No	orthern Termir	านร	
Point	Toll Plaza	-	\$3.75	\$7.50	\$11.25	\$15.00	\$18.75	\$3.75
Bridge	Junction with US 98	-	Garcon Point Southern Terminus					
	Junction with SR 85	-		Sper	nce Parkway N	lorthern Term	inus	
	Spence Parkway Toll Plaza	-	\$1.50	\$4.00	\$6.00	\$8.00	\$10.00	\$2.00
Mid-Bay Bridge ⁽¹⁾	Junction with SR 20	-	Mid-Bay Bridge Northern Terminus					
bridge	Mainline Toll Plaza	-	\$3.00	\$8.00	\$12.00	\$16.00	\$20.00	\$4.00
	Junction with US 98	-		Mid	-Bay Bridge So	outhern Term	inus	

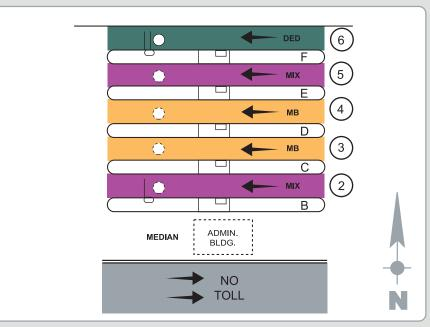
Note: The toll rates for SunPass[®] customers may be lower depending on the discount program or annual pass program of the respective facility. (1) Mid-Bay Bridge toll rates effective October 1, 2015 (Authority FY 2016).

Current Toll Schedules Department-operated Toll Facilities Cash/TOLL-BY-PLATE®*

			Toll Per Axle					
Facility	Location	Ramps To/From	2-Axle	3-Axle	4-Axle	5-Axle	6-Axle	Add'l Axles
Garcon	Junction with CR 191	-	Garcon Point Northern Terminus					
Point	Toll Plaza	-	\$3.75	\$7.50	\$11.25	\$15.00	\$18.75	\$3.75
Bridge	Junction with US 98	-	Garcon Point Southern Terminus					
	Junction with SR 85	-		Sper	ice Parkway N	lorthern Term	inus	
	Spence Parkway Toll Plaza	-	\$2.00	\$4.00	\$6.00	\$8.00	\$10.00	\$2.00
Mid-Bay Bridge ⁽¹⁾	Junction with SR 20	-	Mid-Bay Bridge Northern Terminus			inus		
blidge	Mainline Toll Plaza	-	\$4.00	\$8.00	\$12.00	\$16.00	\$20.00	\$4.00
	Junction with US 98	-		Mid	Bay Bridge So	outhern Term	inus	

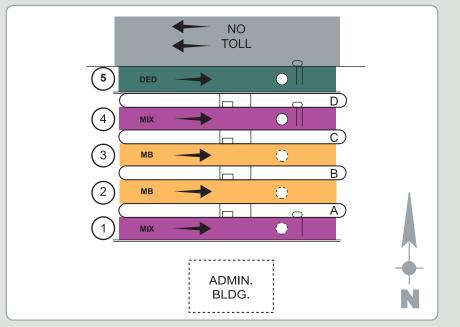
* TOLL-BY-PLATE[®] toll rates in effect on Spence Parkway.
(1) Mid-Bay Bridge toll rates effective October 1, 2015 (Authority FY 2016).





ALLIGATOR ALLEY EAST - PLAZA NO. 106100

ALLIGATOR ALLEY WEST - PLAZA NO. 106200



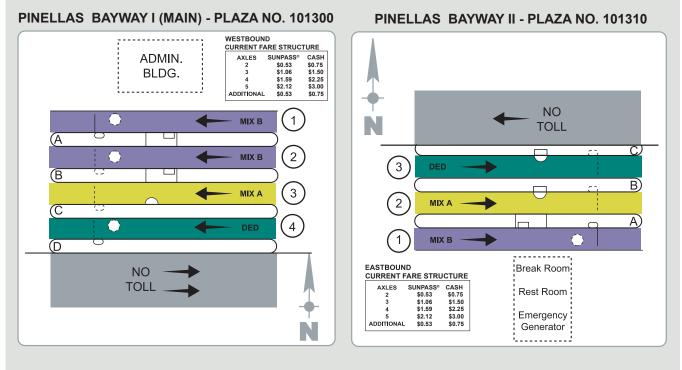
LEGEND

DED:	Dedicated SunPass [®] Lane
MB:	Manual Booth Lane
MIX:	Manual Booth and SunPass [®] Lane

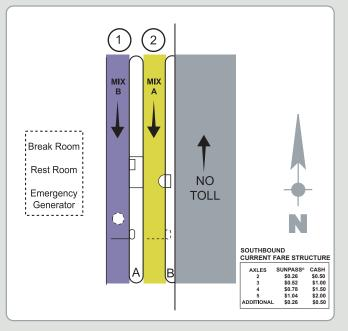
CURRENT FARE STRUCTURE

AXLES	SUNPASS [®]	CASH
2	\$2.90	\$3.00
3	\$5.80	\$6.00
4	\$8.70	\$9.00
5	\$11.60	\$12.00
ADDITIONAL	\$2.90	\$3.00

PINELLAS BAYWAY SYSTEM



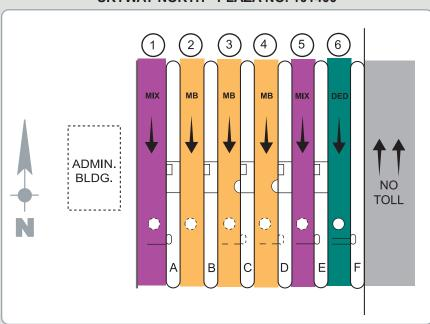
PINELLAS BAYWAY IV - PLAZA NO. 101320



LEGEND

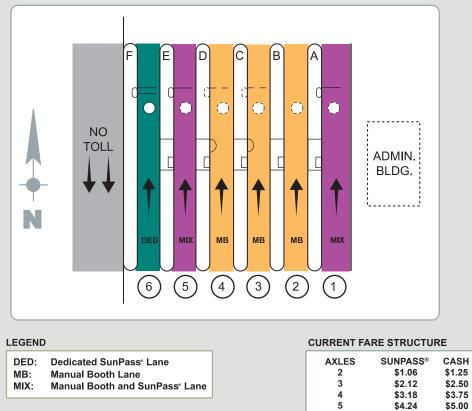
DED:	Dedicated SunPass [®] Lane
MIX A:	Automatic Coin and SunPass® Lane
MIX B:	Manual Booth and SunPass [®] Lane

SUNSHINE SKYWAY BRIDGE North and South Plazas



SKYWAY NORTH - PLAZA NO. 101400

SKYWAY SOUTH - PLAZA NO. 101500



ADDITIONAL

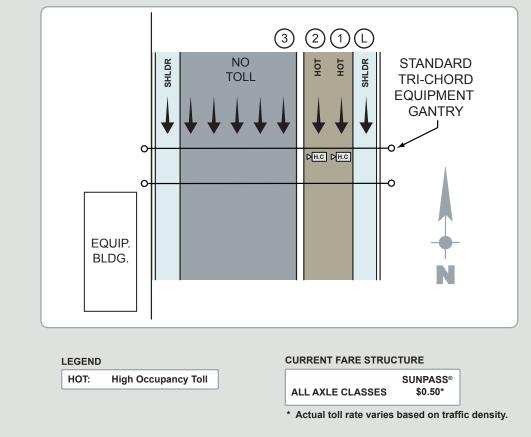
\$1.06


\$1.25

NW 54th STREET NORTHBOUND - PLAZA NO. 109610 0 EQUIP. ⊳н.с ⊳н.с BLDG. 0 STANDARD-**TRI-CHORD** SHLDR SHLDR NO NO НОТ НОТ EQUIPMENT TOLL TOLL GANTRY 123

95 EXPRESS

NW 144th STREET SOUTHBOUND - PLAZA NO. 109620



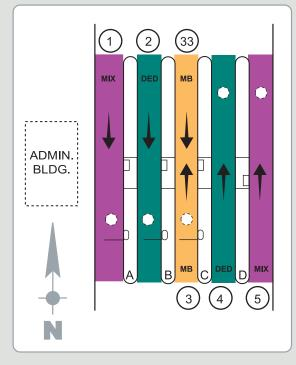


EGEND		CURRENT FAI	RE STRUCTURE*
ORT:	Open Road Tolling	Axles	SUNPASS®
		2	\$0.50
		3	\$0.75
		4	\$1.00
		5	\$1.25
		Additional	\$0.25

* Actual toll rate varies based on traffic density.

GARCON POINT BRIDGE

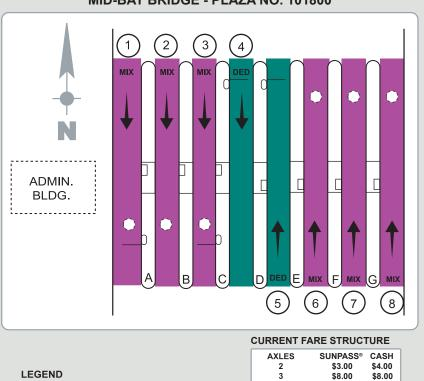
GARCON POINT BRIDGE - PLAZA NO. 101900



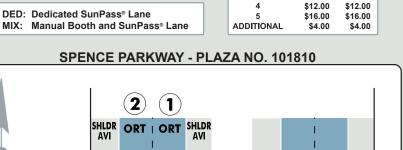
CURRENT FARE STRUCTURE

		ĺ	AXLES	SUNPASS® AND CASH
LEGENI			2	\$3.75
LEGENI	J		3	\$7.50
DED:	Dedicated SunPass [®] Lane		4	\$11.25
MB:	Manual Booth Lane		5	\$15.00
MIX:	Manual Booth and SunPass [®] Lane		ADDITIONAL	\$3.75

MID-BAY BRIDGE



MID-BAY BRIDGE - PLAZA NO. 101800



2 SHLDR AVI ORT | ORT SHLDR TRICORD TRICORD GANTRY GANTRY **⊳**<u>н.с</u> ⊳н.с DH.C DH.C | D<u>H.C</u> | D<u>H.C</u> DH.C DH.C MEDIAN 0 0 D <u>H.C</u> D <u>H.C</u> D<u>H.C</u> D<u>H.C</u> DH.C DH.C SHLDR AVI SHLDR EQUIP. ORT | ORT AVI BLDG. 1 2 **CURRENT FARE STRUCTURE** SUNPASS® TOLL-BY-PLATE® AXLES LEGEND \$1.50 \$2.00 2 3 \$4.00 \$4.00 4 \$6.00 \$6.00 ORT: Open Road Tolling Lane \$8.00 \$8.00 5 ADDITIONAL \$2.00 \$2.00