APPENDIX A

| CORRENT TOTT 2CHEDOTE2 | |
|---|-------------------|
| Department-owned Facilities | Page A-2 |
| Department-operated Facilities | Page A-4 |
| | |
| PLAZA CONFIGURATIONS - DEPARTMENT-OWNED | FACILITIES |
| Alligator Alley | Page A-6 |
| Pinellas Bayway System | Page A-7 |
| Sunshine Skyway Bridge | Page A-8 |
| Wekiva Parkway | Page A-9 |
| | |
| PLAZA CONFIGURATIONS - DEPARTMENT-OPERATE | ED FACILITIES |
| Garcon Point Bridge | Page A-10 |
| Mid-Bay Bridge/Spence Parkway | Page A-11 |

Current Toll Schedules Department-owned Toll Facilities SunPass®

| | | | Toll Per Axle | | | | | | | |
|----------------------------------|----------------------|------------------|----------------------------------|----------------------------------|-----------------|----------------|---------|----------------|--|--|
| Facility | Location | Ramps To/From | 2-Axle | 3-Axle | 4-Axle | 5-Axle | 6-Axle | Add'l Axles | | |
| | Junction with CR 951 | - | | Alligator Alley Western Terminus | | | | | | |
| | West Plaza | - | \$2.90 | \$5.80 | \$8.70 | \$11.60 | \$14.50 | \$2.90 | | |
| Alligator Alley | SR 29 | E-W | | No toll at this location | | | | | | |
| | CR 833 (Reservation) | E-W | | No toll at this location | | | | | | |
| | East Plaza | - | \$2.90 | \$5.80 | \$8.70 | \$11.60 | \$14.50 | \$2.90 | | |
| | Junction with US 27 | - | Alligator Alley Eastern Terminus | | | | | | | |
| | Junction with SR 699 | - | | Pir | nellas Bayway \ | Vestern Termi | nus | | | |
| Pinellas | West Plaza | - | \$0.53 | \$1.06 | \$1.59 | \$2.12 | \$2.65 | \$0.53 | | |
| Bayway | South Plaza | - | \$0.26 | \$0.52 | \$0.78 | \$1.04 | \$1.30 | \$0.26 | | |
| System | East Plaza | - | \$0.53 | \$1.06 | \$1.59 | \$2.12 | \$2.65 | \$0.53 | | |
| | Junction with US 19 | - | | Pir | nellas Bayway | Eastern Termir | nus | | | |
| Sunshine | North Plaza | - | \$1.06 | \$2.12 | \$3.18 | \$4.24 | \$5.30 | \$1.06 | | |
| Skyway Bridge | South Plaza | - | \$1.06 | \$2.12 | \$3.18 | \$4.24 | \$5.30 | \$1.06 | | |
| Wekiva Parkway ⁽¹⁾ | SR 429/Mt. Plymouth | - | \$0.75 | \$1.50 | \$2.25 | \$3.00 | \$3.75 | \$0.75 | | |

Note: The toll rates above reflect the most current rates as of the July 1, 2015 (FY 2016) toll rate indexing.

A-2 Appendix A FY 2016 Annual Report

The toll rates for SunPass® customers may be lower depending on the discount program or annual pass program of the respective facility.

⁽¹⁾ The first three-mile section of Wekiva Parkway opened January 20, 2016 (FY 2016).

Current Toll Schedules Department-owned Toll Facilities Cash/TOLL-BY-PLATE®*

| | | | Toll Per Axle | | | | | | | |
|----------------------------------|----------------------|------------------|----------------------------------|----------------------------------|----------------|----------------|---------|----------------|--|--|
| Facility | Location | Ramps To/From | 2-Axle | 3-Axle | 4-Axle | 5-Axle | 6-Axle | Add'l Axles | | |
| | Junction with CR 951 | - | | Alligator Alley Western Terminus | | | | | | |
| | West Plaza | - | \$3.00 | \$6.00 | \$9.00 | \$12.00 | \$15.00 | \$3.00 | | |
| Alligator | SR 29 | E-W | | No toll at this location | | | | | | |
| Alley | CR 833 (Reservation) | E-W | | | No toll at t | nis location | | | | |
| | East Plaza | - | \$3.00 | \$6.00 | \$9.00 | \$12.00 | \$15.00 | \$3.00 | | |
| | Junction with US 27 | - | Alligator Alley Eastern Terminus | | | | | | | |
| | Junction with SR 699 | - | | Pin | ellas Bayway \ | Vestern Termi | nus | | | |
| Pinellas | West Plaza | - | \$0.75 | \$1.50 | \$2.25 | \$3.00 | \$3.75 | \$0.75 | | |
| Bayway | South Plaza | - | \$0.50 | \$1.00 | \$1.50 | \$2.00 | \$2.50 | \$0.50 | | |
| System | East Plaza | - | \$0.75 | \$1.50 | \$2.25 | \$3.00 | \$3.75 | \$0.75 | | |
| | Junction with US 19 | - | | Pir | nellas Bayway | Eastern Termir | nus | | | |
| Sunshine | North Plaza | - | \$1.25 | \$2.50 | \$3.75 | \$5.00 | \$6.25 | \$1.25 | | |
| Skyway Bridge | South Plaza | - | \$1.25 | \$2.50 | \$3.75 | \$5.00 | \$6.25 | \$1.25 | | |
| Wekiva Parkway ⁽¹⁾ | SR 429/Mt. Plymouth | - | \$1.00 | \$2.00 | \$3.00 | \$4.00 | \$5.00 | \$1.00 | | |

 $Note: The \ toll\ rates\ above\ reflect\ the\ most\ current\ rates\ as\ of\ the\ July\ 1,\ 2015\ (FY\ 2016)\ toll\ rate\ indexing.$

FY 2016 Annual Report Appendix A A-3

^{*}TOLL-BY-PLATE® toll rates in effect on Wekiva Parkway.

⁽¹⁾ The first three-mile section of Wekiva Parkway opened January 20, 2016 (FY 2016).

Current Toll Schedules Department-operated Toll Facilities SunPass®

| | | | Toll Per Axle | | | | | | |
|----------------------------------|---------------------------|---------------------------|--------------------------------|----------------------------------|---------------|---------------|---------|----------------|--|
| Facility | Location | Ramps To/From | 2-Axle | 3-Axle | 4-Axle | 5-Axle | 6-Axle | Add'l Axles | |
| Garcon | Junction with CR 191 | - | Garcon Point Northern Terminus | | | | | | |
| Point | Toll Plaza | - | \$3.75 | \$7.50 | \$11.25 | \$15.00 | \$18.75 | \$3.75 | |
| Bridge | Junction with US 98 | - | Garcon Point Southern Terminus | | | | | | |
| | Junction with SR 85 | - | | Sper | nce Parkway N | Northern Term | ninus | | |
| | Spence Parkway Toll Plaza | - | \$1.50 | \$4.00 | \$6.00 | \$8.00 | \$10.00 | \$2.00 | |
| Mid-Bay Bridge ⁽¹⁾ | Junction with SR 20 | - Mid-Bay Bridge Northerr | | | | lorthern Term | inus | | |
| bridge | Mainline Toll Plaza | - | \$3.00 | \$8.00 | \$12.00 | \$16.00 | \$20.00 | \$4.00 | |
| | Junction with US 98 | - | | Mid-Bay Bridge Southern Terminus | | | | | |

Note: The toll rates for SunPass® customers may be lower depending on the discount program or annual pass program of the respective facility.

(1) Mid-Bay Bridge toll rates effective October 1, 2015 (Authority FY 2016).

FY 2016 Annual Report A-4 Appendix A

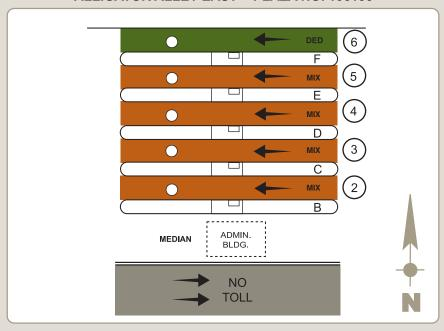
Current Toll Schedules Department-operated Toll Facilities Cash/TOLL-BY-PLATE®*

| | | | Toll Per Axle | | | | | |
|----------------------------------|---------------------------|------------------|----------------------------------|--------|---------------|---------------|---------|----------------|
| Facility | Location | Ramps To/From | 2-Axle | 3-Axle | 4-Axle | 5-Axle | 6-Axle | Add'l Axles |
| Garcon | Junction with CR 191 | - | Garcon Point Northern Terminus | | | | | |
| Point | Toll Plaza | - | \$3.75 | \$7.50 | \$11.25 | \$15.00 | \$18.75 | \$3.75 |
| Bridge | Junction with US 98 | - | Garcon Point Southern Terminus | | | | | |
| | Junction with SR 85 | - | | Sper | ice Parkway N | lorthern Term | inus | |
| | Spence Parkway Toll Plaza | - | \$2.00 | \$4.00 | \$6.00 | \$8.00 | \$10.00 | \$2.00 |
| Mid-Bay Bridge ⁽¹⁾ | Junction with SR 20 | - | Mid-Bay Bridge Northern Terminus | | | | | |
| bridge | Mainline Toll Plaza | - | \$4.00 | \$8.00 | \$12.00 | \$16.00 | \$20.00 | \$4.00 |
| | Junction with US 98 | - | Mid-Bay Bridge Southern Terminus | | | | | |

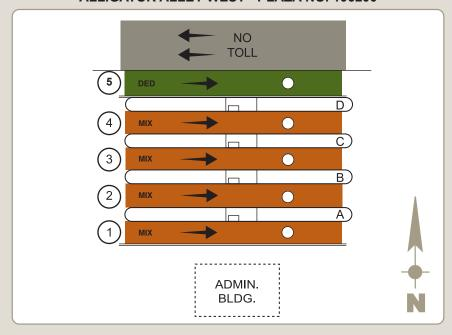
^{*}TOLL-BY-PLATE® toll rates in effect on Spence Parkway.
(1) Mid-Bay Bridge toll rates effective October 1, 2015 (Authority FY 2016).

ALLIGATOR ALLEY (Everglades Parkway) East and West Plazas

ALLIGATOR ALLEY EAST - PLAZA NO. 106100



ALLIGATOR ALLEY WEST - PLAZA NO. 106200



LEGEND

DED: Dedicated SunPass® Lane
MIX: Manual Booth and SunPass® Lane

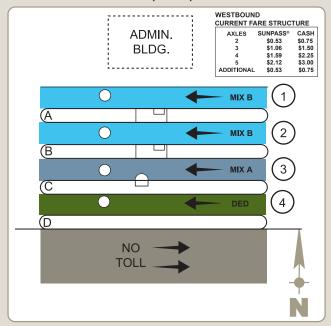
CURRENT FARE STRUCTURE

| AXLES | SUNPASS® | CASH |
|------------|----------|---------|
| 2 | \$2.90 | \$3.00 |
| 3 | \$5.80 | \$6.00 |
| 4 | \$8.70 | \$9.00 |
| 5 | \$11.60 | \$12.00 |
| ADDITIONAL | \$2.90 | \$3.00 |

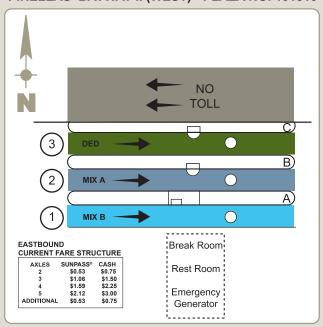
A-6 Appendix A FY 2016 Annual Report

PINELLAS BAYWAY SYSTEM

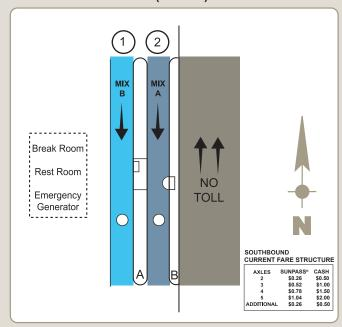
PINELLAS BAYWAY I (EAST) - PLAZA NO. 101300



PINELLAS BAYWAY II (WEST) - PLAZA NO. 101310



PINELLAS BAYWAY IV (SOUTH) - PLAZA NO. 101320



LEGEND

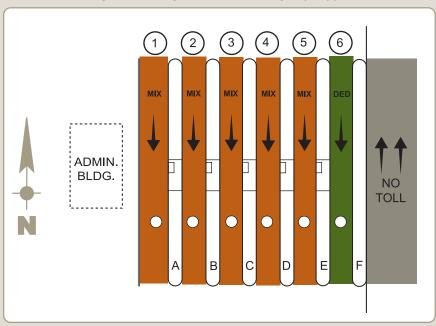
DED: Dedicated SunPass® Lane
MIX A: Automatic Coin and SunPass® Lane
MIX B: Manual Booth and SunPass® Lane

FY 2016 Annual Report Appendix A A-7

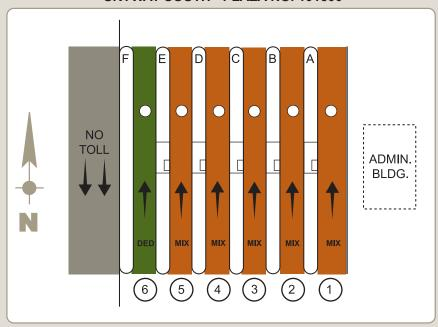
SUNSHINE SKYWAY BRIDGE

North and South Plazas

SKYWAY NORTH - PLAZA NO. 101400



SKYWAY SOUTH - PLAZA NO. 101500



LEGEND

DED: Dedicated SunPass® Lane
MIX: Manual Booth and SunPass® Lane

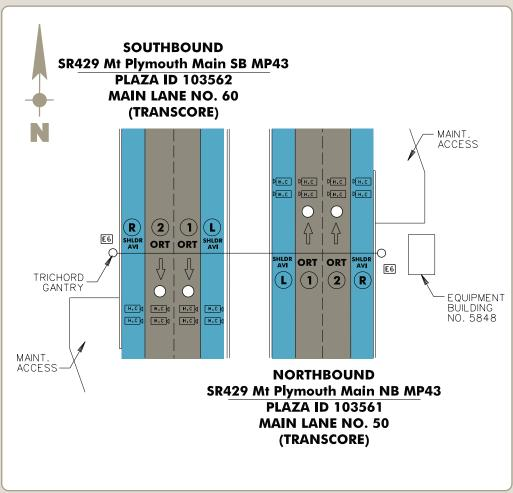
CURRENT FARE STRUCTURE

| AXLES | SUNPASS® | CASH |
|------------|----------|--------|
| 2 | \$1.06 | \$1.25 |
| 3 | \$2.12 | \$2.50 |
| 4 | \$3.18 | \$3.75 |
| 5 | \$4.24 | \$5.00 |
| ADDITIONAL | \$1.06 | \$1.25 |

A-8 Appendix A FY 2016 Annual Report

WEKIVA PARKWAY

WEKIVA PARKWAY



LEGEND

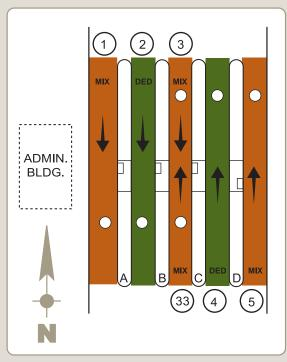
ORT: Open Road Tolling

CURRENT FARE STRUCTURE*

| Axles | SUNPASS® | TOLL-BY-PLATE® |
|------------|----------|----------------|
| 2 | \$0.75 | \$1.00 |
| 3 | \$1.50 | \$2.00 |
| 4 | \$2.25 | \$3.00 |
| 5 | \$3.00 | \$4.00 |
| Additional | \$0.75 | \$1.00 |

GARCON POINT BRIDGE

GARCON POINT BRIDGE - PLAZA NO. 101900



LEGEND

DED: Dedicated SunPass® Lane
MIX: Manual Booth and SunPass® Lane

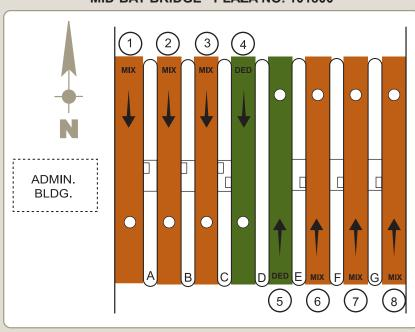
CURRENT FARE STRUCTURE

| AXLES | SUNPASS® AND CASH |
|-----------|-------------------|
| 2 | \$3.75 |
| 3 | \$7.50 |
| 4 | \$11.25 |
| 5 | \$15.00 |
| ADDITIONA | AL \$3.75 |

A-10 Appendix A FY 2016 Annual Report

MID-BAY BRIDGE/SPENCE PARKWAY

MID-BAY BRIDGE - PLAZA NO. 101800



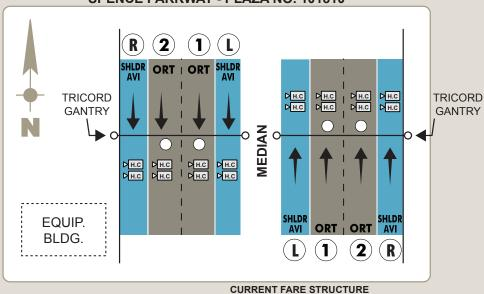
LEGEND

DED: Dedicated SunPass® Lane
MIX: Manual Booth and SunPass® Lane

CURRENT FARE STRUCTURE

| AXLES | SUNPASS® | CASH |
|------------|----------|---------|
| 2 | \$3.00 | \$4.00 |
| 3 | \$8.00 | \$8.00 |
| 4 | \$12.00 | \$12.00 |
| 5 | \$16.00 | \$16.00 |
| ADDITIONAL | \$4.00 | \$4.00 |

SPENCE PARKWAY - PLAZA NO. 101810



LEGEND

ORT: Open Road Tolling Lane

AXLES SUNPASS® TOLL-BY-PLATE® 2 \$1.50 \$2.00 3 \$4.00 \$4.00 4 \$6.00 \$6.00 5 \$8.00 \$8.00 ADDITIONAL \$2.00 \$2.00

THIS PAGE INTENTIONALLY LEFT BLANK